

22-23 Climate Survey for Parents/Guardians

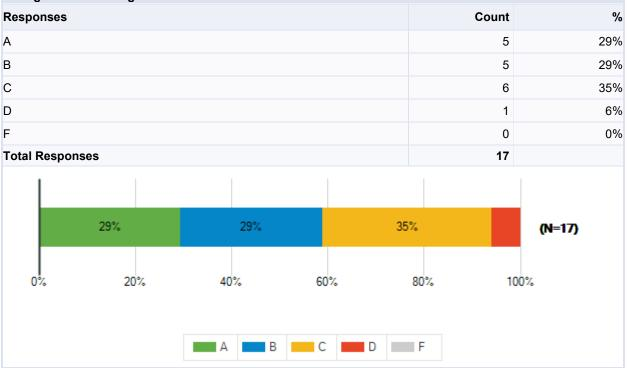
Survey Results

Navarro Middle School

Lamar Consolidated ISD February 1 - 22, 2023



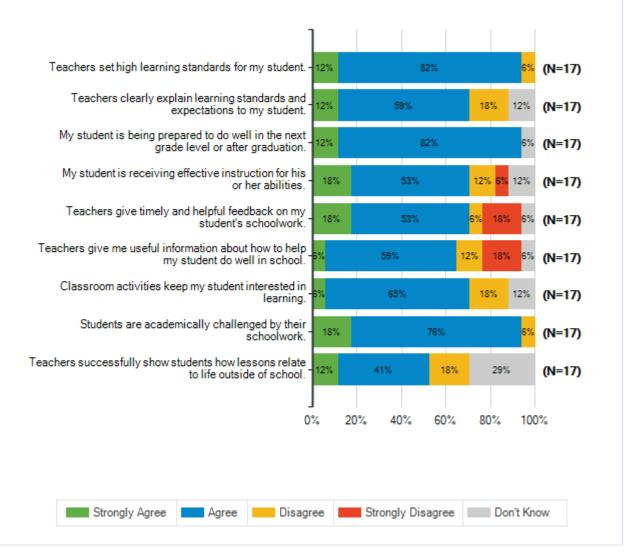
Students receive grades of A, B, C, D or F to report the quality of their work. What grade would you give the overall quality of the education at your student's school? On this scale, A represents outstanding, C is average and F is failing.



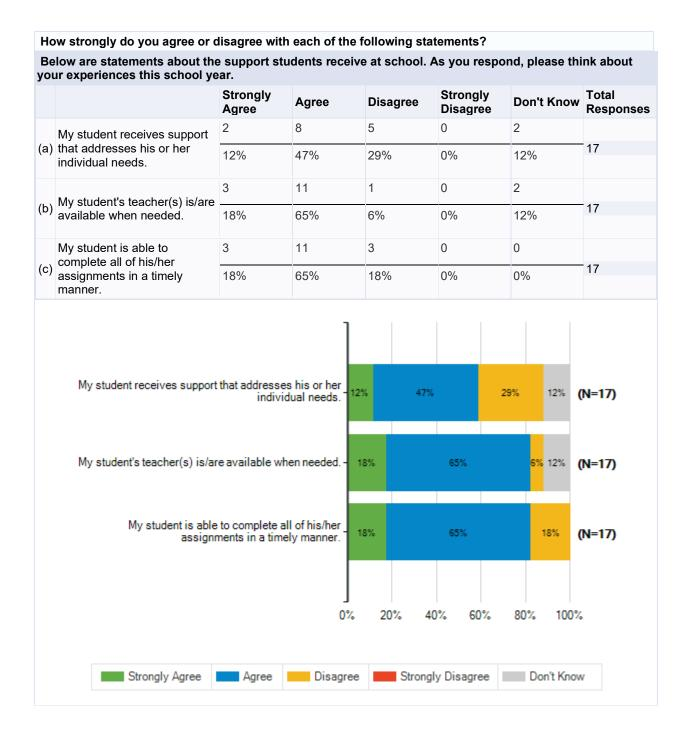
How strongly do you agree or disagree with each of the following statements?

Below are statements about the quality of education your student receives at this school. As you respond, please think about your experiences this school year.

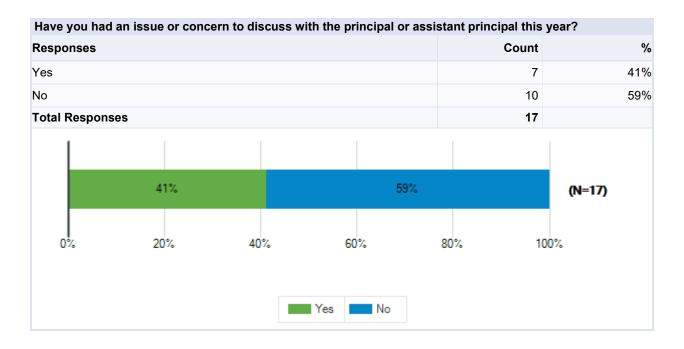
		Strongly Agree	Agree	Disagree	Strongly Disagree	Don't Know	Total Responses
	Teachers set high learning	2	14	1	0	0	
(a)	standards for my student.	12%	82%	6%	0%	0%	17
	Teachers clearly explain	2	10	3	0	2	
(b)	learning standards and expectations to my student.	12%	59%	18%	0%	12%	17
	My student is being prepared	2	14	0	0	1	
(c)	to do well in the next grade level or after graduation.	12%	82%	0%	0%	6%	17
	My student is receiving	3	9	2	1	2	
(d)	effective instruction for his or her abilities.	18%	53%	12%	6%	12%	17
	Teachers give timely and	3	9	1	3	1	
(e)	helpful feedback on my student's schoolwork.	18%	53%	6%	18%	6%	17
	Teachers give me useful	1	10	2	3	1	
(f)	information about how to help my student do well in school.	6%	59%	12%	18%	6%	17
	Classroom activities keep my	1	11	3	0	2	
(g)	student interested in learning.	6%	65%	18%	0%	12%	17
	Students are academically	3	13	1	0	0	
(h)	challenged by their schoolwork.	18%	76%	6%	0%	0%	17
	Teachers successfully show	2	7	3	0	5	
(i)	students how lessons relate to life outside of school.	12%	41%	18%	0%	29%	17



	F	on't Kno	agree	Stro Disa	gree	Disa	Agree	Strongly Agree			
				0		2	10	4	her, counselor, nember to	There is a teach or other staff me	
	1	%		0%	I	12%	59%	24%		whom my stude for help with a s problem.	a)
				0		3	8	2	her, counselor, nember to	There is a teach or other staff me	
	1	4%		0%)	18%	47%	12%		whom my stude for help with a p problem.	b)
				0		2	8	2		Students receiv they need to pre	
	1	9%		0%)	12%	47%	12%		next grade level school.	c)
				1		5	8	1		This school offe	
	1	2%		6%	1	29%	47%	6%	curricular	variety of extrac activities.	d)
17)	% (N	12% 6%	9%	59		24%	th a school - problem.	o to for help wit	teacher, counse ny student can g	to whom m	
17)	(N	24%	18%		47%	12%			teacher, counse student can go t		
17)	(N	29%	12%		47%	12%	prepare for igh school.	rt they need to j evel/life after hi	ceive the suppor the next grade le	Students rec t	
17)	(N	6% 12%	29%		47%	6%		offers students a extracurricula	This school o		
	0.0%	0% 10	C0%/	0.0%	o, 41						
17	(N (N	24% 29% 6% 12%	18% 12% 29%		47% 47%	· 12%	problem. a personal problem. prepare for igh school. a variety of ar activities.	lor, or other sta o for help with t they need to evel/life after hi	teacher, counse student can go t ceive the suppor the next grade le	There is a t to whom my s Students rec	



		Strongly Agree	Agree	Disagree	Strongly Disagree	Don't Know	Total Responses
	The principal and assistant	4	10	1	0	2	
a)	principal(s) make decisions that are in the best interests of all students.	24%	59%	6%	0%	12%	17
	The principal and assistant principal(s) clearly	3	9	1	0	4	
b)	communicate the school's goals for the upcoming school year.	18%	53%	6%	0%	24%	17
	The principal and assistant principal(s) are visible on	4	9	2	0	2	
(c)	campus throughout the school day.	24%	53%	12%	0%	12%	17
	The principal and assistant	4	8	0	0	5	
d)	principal(s) are visible at school events.	24%	47%	0%	0%	29%	17
	decisions that are	in the best in	terests of all - students.	24%	59%	<mark>6%</mark> 12% (N=17)
	The principal and ass communicate the school	's goals for th	val(s) clearly ne upcoming - school year.	18%	53%	<mark>6%</mark> 24% (N=17)
	The principal and assista on campus th	int principal(s roughout the	s) are visible school day.	24%	53%	12% 12% (N=17)
	The principal and assista	ntprincipal(s at sc	s) are visible hool events.	24%	47%	29% (N=17)
			J				

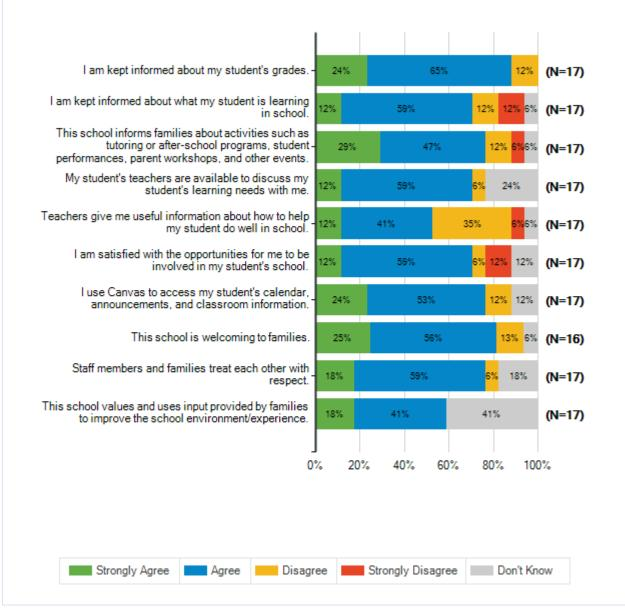


		Strongly Agree	Agree	Dis	agree	Strongly Disagree	Don't K	now Total Responses
		1	2	2		1	1	-
(a)	he or she was available to talk to you.	14%	29%	299	%	14%	14%	7
	he or she was courteous	1	2	2		1	1	
(b)	and listened to your concerns.	14%	29%	299	%	14%	14%	7
	he or she responded to	1	2	1		2	1	
(c)	your concerns in a professional manner.	14%	29%	149	%	29%	14%	7
	he or she resolved your	1	2	2		1	1	
(d)	concerns.	14%	29%	299	%	14%	14%	7
	не от эте и		o tank to you.	1476	2376	2370	1478	~ (N-7)
	he or she wa	as available to	o talk to you	14%	29%	29%	14% 14	% (N=7)
	he or she was court	eous and list	ened to your _ concerns.	14%	29%	29%	14% 14	% (N=7)
	he or she respon	ded to your c	oncerns in a onal manner.	14%	29%	14%	29% 14	% (N=7)
		protocore						
	he or sh	e resolved yo	ur concerns	14%	29%	29%	14% 14	% (N=7)
			0:	6 2	20% 4	0% 60%	80%	100%

How strongly do you agree or disagree with each of the following statements? Below are statements about the relationship between you and your student's school. As you

Below are statements about the relationship between you and your student's school. As you respond, please think about your experiences this school year.

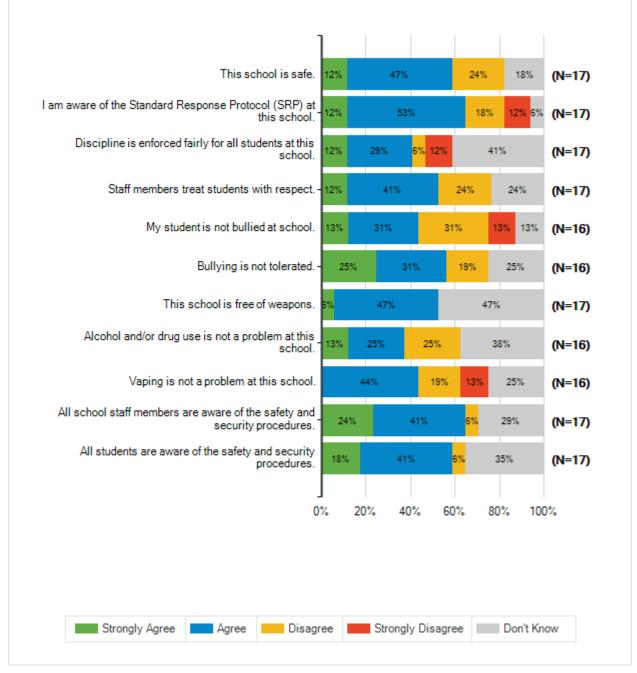
		Strongly Agree	Agree	Disagree	Strongly Disagree	Don't Know	Total Responses
	I am kant informed about my	4	11	2	0	0	
(a)	I am kept informed about my student's grades.	24%	65%	12%	0%	0%	17
	I am kept informed about	2	10	2	2	1	
(D)	what my student is learning in school.	12%	59%	12%	12%	6%	17
	This school informs families about activities such as tutoring or after-school	5	8	2	1	1	
(c)	programs, student performances, parent workshops, and other events.	29%	47%	12%	6%	6%	17
	My student's teachers are	2	10	1	0	4	
(d)	available to discuss my student's learning needs with me.	12%	59%	6%	0%	24%	17
	Teachers give me useful	2	7	6	1	1	
(e)	information about how to help my student do well in school.	12%	41%	35%	6%	6%	17
	I am satisfied with the	2	10	1	2	2	
(f)	opportunities for me to be involved in my student's school.	12%	59%	6%	12%	12%	17
	I use Canvas to access my	4	9	2	0	2	
(g)	student's calendar, announcements, and classroom information.	24%	53%	12%	0%	12%	17
	This askes lis unlessing to	4	9	2	0	1	
(h)	This school is welcoming to families.	25%	56%	13%	0%	6%	16
		3	10	1	0	3	
(i)	Staff members and families treat each other with respect.	18%	59%	6%	0%	18%	17
	This school values and uses input provided by families to	3	7	0	0	7	
(j)	improve the school environment/experience.	18%	41%	0%	0%	41%	17



How strongly do you agree or disagree with each of the following statements?

Below are statements related to safety and behavior. As you respond, please think about your experiences this school year.

	s school year.	Strongly Agree	Agree	Disagree	Strongly Disagree	Don't Know	Total Responses
		2	8	4	0	3	Recipiniou
(a)	This school is safe.	12%	47%	24%	0%	18%	17
	I am aware of the Standard	2	9	3	2	1	
(b)	Response Protocol (SRP) at this school.	12%	53%	18%	12%	6%	17
		2	5	1	2	7	
(c)	Discipline is enforced fairly for all students at this school.	12%	29%	6%	12%	41%	17
	Staff mombars treat students	2	7	4	0	4	
(d)	with respect.	12%	41%	24%	0%	24%	17
		2	5	5	2	2	
(e)	My student is not bullied at school.	13%	31%	31%	13%	13%	16
		4	5	3	0	4	
(f)	Bullying is not tolerated.	25%	31%	19%	0%	25%	16
	This school is free of	1	8	0	0	8	
(g)		6%	47%	0%	0%	47%	17
	Alcohol and/or drug use is not	2	4	4	0	6	
(h)	a problem at this school.	13%	25%	25%	0%	38%	16
		0	7	3	2	4	
(i)	Vaping is not a problem at this school.	0%	44%	19%	13%	25%	16
	All school staff members are	4	7	1	0	5	
(j)	aware of the safety and security procedures.	24%	41%	6%	0%	29%	17
	All students are aware of the	3	7	1	0	6	
(k)	safety and security procedures.	18%	41%	6%	0%	35%	17



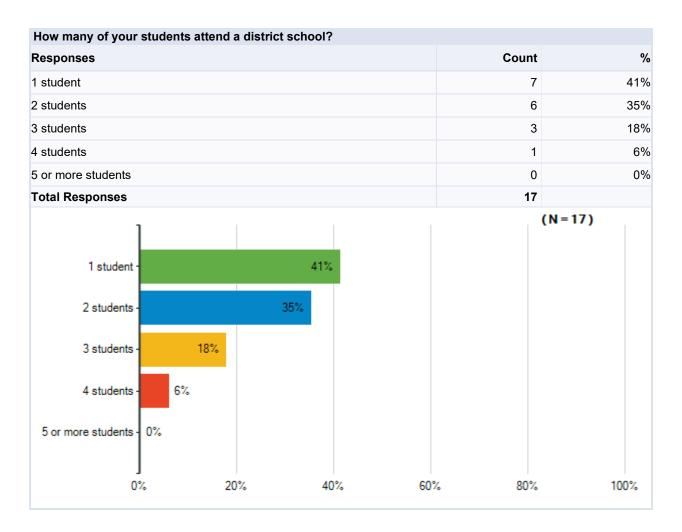
		Strongly Agree	Agree	Disagree	Strongly Disagree	Don't Know	Total Responses
		5	12	0	0	0	
a)	My student's school is clean.	29%	71%	0%	0%	0%	17
	My student has the resources	4	12	0	0	1	
b)	My student has the resources needed for classes.	24%	71%	0%	0%	6%	17
	My student's school is well- maintained, with working air	4	13	0	0	0	
c)	conditioning and heat, adequate lighting, and well- kept grounds.	24%	76%	0%	0%	0%	17
	My	student's sch	ool is clean	29%	71%	(N=17)
	My student has the resou	irces needed	for classes	24%	71%	6% (N=17)
	My student's school is well- air conditioning and he	at, adequate		24%	76%	(N=17)
	-						

Culture and ClimateThinking about Navarro Middle School , how strongly do you agree or disagree with each of the following statements?

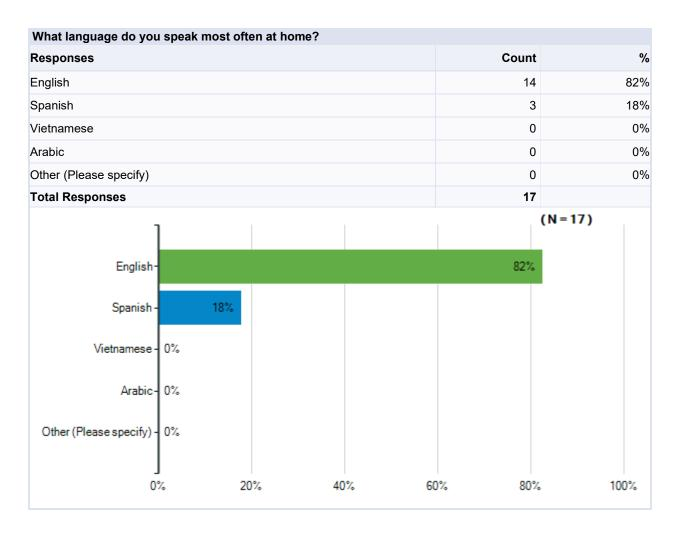
Culture and ClimateThinking about Navarro Middle School , how strongly do you agree or disagree with each of the following statements?

		Strongly Agree	Agree	Disagree	Strongly Disagree	Don't Kno	w Total Responses
	School leaders and staff at my student's school are	4	11	0	0	2	
(a)	welcoming to families of all cultures.	24%	65%	0%	0%	12%	17
	School leaders and staff at my student's school are	3	12	0	0	2	
(b)	welcoming to families of all economic backgrounds.	18%	71%	0%	0%	12%	17
	School leaders and staff at my student's school are	3	11	0	0	3	
(c)	welcoming to families of all races/ethnicities.	18%	65%	0%	0%	18%	17
	School leaders and staff at my student's school are	3	11	0	0	3	
(d)	welcoming to families of all religions.	18%	65%	0%	0%	18%	17
	School leaders and staff at my student's school are	4	9	0	0	4	
(e)	welcoming to families who speak languages other than English.	24%	53%	0%	0%	24%	17
	School leaders and staff a welcoming	t my student's s to families of a	school are Il cultures.	24%	65%	12%	(N=17)
	School leaders and staff a welcoming to families of al			18%	71%	12%	(N=17)
	School leaders and staff a welcoming to familie	it my student's : es of all races/e	school are thnicities.	18%	65%	18%	(N=17)
	School leaders and staff a welcoming	t my student's s to families of all		18%	65%	18%	(N=17)
	School leaders and staff a welcoming to families who sp	it my student's s eak languages	school are other than - English.	24%	53%	24%	(N=17)
] 0%	20% 4	0% 60%	80% 100)%
	Strongly Agree	Agree	Disagre	e Strong	ly Disagree	Don't Kn	ow

Responses			Count	9
Pre-Kindergarten			0	0%
Kindergarten			0	0%
Grade 1			0	0%
Grade 2			0	0%
Grade 3			0	0%
Grade 4			0	0%
Grade 5			0	0%
Grade 6			17	100%
Grade 7			0	0%
Grade 8			0	0%
Grade 9			0	0%
Grade 10			0	0%
Grade 11			0	07
Grade 12			0 17	0%
Total Responses				17)
Pre-Kindergarten - 0% Kindergarten - 0% Grade 1 - 0% Grade 2 - 0% Grade 3 - 0% Grade 4 - 0% Grade 5 - 0%				
Grade 6-				100%
Grade 7 - 0% Grade 8 - 0%				
Grade 9 - 0%				
Grade 10 - 0%				
Grade 11 - 0%				
Grade 12 - 0%				
ل %0	20%			



 Does your student receive any	of the following services at	this scho	ol?		
			Yes	No	Total Responses
			4	12	
(a) Special Education			25%	75%	16
			3	14	
b) English Language Learner			18%	82%	17
			4	12	
(c) Gifted Education			25%	75%	16
			4	12	
(d) Disability Accommodations (504 Plan)		25%	75%	16
					(N-10)
	Special Education- 2	5%	75%		(N=16)
	English Language Learner - 189		82%		(N=17)
	Gifted Education - 2	5%	75%		(N=16)
Disability A	ccommodations (504 Plan) - 2	5%	75%		(N=16)
	ا 0%	20%	40% 60%	80% 10	00%
	Yes	No			



What are the best ways for the	school to com	municate with	you about	your student's ed	ucation?
Responses				Count	%
Mail				0	0%
Email				10	59%
Telephone				10	59%
Website				0	0%
Notices brought home by student				3	18%
In-person meetings				3	18%
Other (Please specify)				0	0%
Total Unique Responses				17	
Total Responses				26	
Mail Email	- 0%		5	9%	
Telephone			5	9%	
Website	- 0%				
Notices brought home by student	- 18%				
In-person meetings	- 18%				
Other (Please specify)	0%				
)% 2	0%	40%	60% 8	30% 100%

Note: Multiple answers per participant possible. Percentages added may exceed 100 since a participant may select more than one answer for this question.

Responses			Count	%
Email			16	94%
District All-Call system (Skylert)			1	6%
District website			0	0%
Facebook			0	0%
Twitter			0	0%
Notice brought home by student			0	0%
From another parent			0	0%
From a District employee			0	0%
Local news media (TV, radio, newspaper, website))		0	0%
Other (Please specify)			0	0%
Total Responses			17	
	1		(N =	= 17)
Email	-			94%
District All-Call system (Skylert)	- 6%			
District website	0%			
Facebook	0%			
Twitter	10%			
Twitter Notice brought home by student				
	- 0%			
Notice brought home by student	- 0% - 0%			
Notice brought home by student From another parent	- 0% - 0% - 0%			
Notice brought home by student From another parent From a District employee	- 0% - 0% - 0% - 0%			